The Book of Crochet Flowers 3



Table of Contents

Materials	1
Instructions	3
Lavender	4
Silene Latifolia	5
Bignonia	7
Dandelion	9
Bouganville	10
Mallow	11
Flowers Branch	13
Petunia	15
Violet	17
Lotus Bud	19
Mini Rose	22
Maxi Rose	23
Magnolia	29
Peony	31
Wild Peony	36
Narcissus	39

Table of Contents

African Daisy	41
Hibiscus	43
Lilium	45
Amaryllis	49
Alkekengi	<i>52</i>
Ranunculus	53
Dahlia Pompon	57
Acorn	62
Gladiolus	63
Hyacinth	68
Lycoris	71
Cattail	73
Nelumbo	74
Lotus Leaf	77
Ornamental Grass	79
African Fern	80
Leaves Branch	81
Mini Leaves	83
Monarch and Peacock	84

Materials



Cotton yarn n. 5 or n. 8 Acrylic wool



Crochet hook 1.90 mm Crochet hook 3.5 mm



Floral tape Insulating tape



Wire 0.6 mm - 0.8 mm



Oasis floral foam



Fabric glue

Instructions

SySCol	Name	Abbreviations
0	Chain	СН
•	Slip stitch	ST
×	Single crochet	SC
Ţ	Half double crochet	HDC
1	Double crochet	DC
‡	Triple crochet	TC
Ī	Double triple crochet	DTC
××	2 single crochet in the same stitch	2 SC together
¥	2 double crochet in the same stitch	2 DC together
A	3 double crochet in the same stitch	3 DC together
•	Crab Stitch	Crab Stitch
	Start *	Very Easy
	End ★★	Easy
		Slightly Difficult Difficult
		Very Difficult



Mini Rose

MATERIALS

Cotton yarn

O Pink

Dark pink
Crochet hook 1.90 mm
Wire 0.8 mm
Green floral tape

PETAL

Magic ring.

1 Rnd: Work into the ring 3 CH, 9 DC. Pull loose yarn end to tighten circle. ST join.

2 Rnd: Begin 4+1 CH and work 2 SC, 2 HDC.

Continue with 1 SC, 2 DC together (7 times), 1 SC. Continue with 4 SC.

3 Rnd: 5 ST. *3 CH, 1 ST*. Repeat ** (15 times). 5 ST. Cut the thread off.

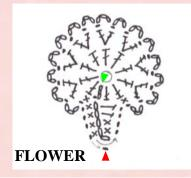
Work 1 Petal.

Work 3 or more Petals.

Wrap a Petal on itself and lock using yarn.

Join around the next Petals.

Twist the wire around the base. Cover stem with floral tape.





1 dark pink Petal.3 pink Petals.







Wrap a Petal and lock using yarn. Join the next Petals twisting wire around the base. Cover stem with floral tape.



Narcissus

MATERIALS

Cotton yarn

Orange Yellow

Light yellow

Crochet hook 1.90 mm

Wire 0.6 mm

Green floral tape

PETAL

O Begin 15+1 CH.

1 Rnd: 15 SC.

2 Rnd: 3 SC, 3 DC, 2 MD together (3 times), 3 DC, 6 SC,

3 DC, 2 MD together (3 times), 3 DC, 3 SC.

Wire.

3 Rnd: Work around in SC incorporating wire.

Twist the wire. ST join.

Lock with 2 CH. Cut the thread off.

Work 6 Petals.

COROLLA

Magic ring.

1 Rnd: Work into the ring 3 CH, 10 DC.

Pull loose yarn end to tighten circle. ST join.

2 Rnd: *2 SC together, 1 SC*. Repeat ** (15 SC).

3 -8 Rnds: 15 SC x 6 rounds (90 SC).

9 Rnd: *2 SC together, 2 SC*. Repeat ** (20 SC).

10 -11 Rnds: 20 SC x 2 rounds (40 SC).

12 Rnd: *1 ST, 3 CH, 1 ST*. Repeat **.

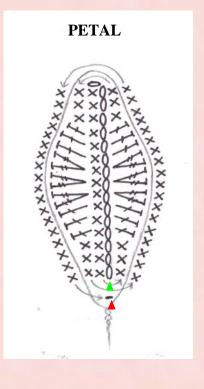
Lock with 2 CH. Cut the thread off.

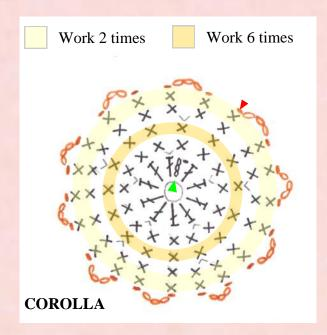
Turn inside out the Corolla.


Insert wire at the bottom of Corolla and twist.




Petal. Work incorporating wire.







Join the Petals twisting the wire.



Twist.



Insert the Corolla at centre of flower and twist the wire.



Cover stem with floral tape.



Ornamental Grass

MATERIALS

Wool

Green Crochet hook 3.50 mm
Green wire 0.8 mm

LEAF

Begin 30+1 CH, 1 ST.
*Begin 9+1 CH. Work 9 ST. Continue with 2 ST.
Begin 7+1 CH. Work 7 ST. Continue with 2 ST.
Begin 5+1 CH. Work 5 ST. Continue with 2 ST*.
Repeat **. Lock with 2 CH. Cut the thread off.



OPTIONAL: Ironing using iron. Insert wire into the centre (up and down).



Bend the wire and lock at base.

