Comet Star



Material



Crochet hook 2.00 mm



Golden Yarn



Carboard Cutter



Pen Mastic Glue

Legend

American Terms

ST: Slip Stitch

CH: Chain

SC: Single Crochet

2 SC together: 2 Single Crochet in the same stitch

2 SC closed together: 2 Single Crochet closed together

SC in back loop: Single Crochet in back loop

DC: Double Crochet

3 DC together: 3 Double Crochet in the same stitch

Instructions

STAR

- Magic Ring.
 - 1 Rd: Work into the ring 3 CH, 20 DC. Pull loose yarn end to tighten circle. Close with 1 ST.
 - 2 Rd: 3 CH, *3 DC together, 3 DC*. Repeat **. Close with 1 ST in the first DC.
 - 3 Rd: 3 CH, *3 DC together, 5 DC*. Repeat **. Close with 1 ST in the first DC.
 - 4 Rd: 3 CH, *3 DC together, 7 DC*. Repeat **. Close with 1 ST in the first DC.
 - 5 Rd: 3 CH, *3 DC together, 9 DC*. Repeat **. Close with 1 ST in the first DC.
 - 6 Rd: 3 CH, *3 DC together, 11 DC*. Repeat **. Close with 1 ST in the first DC.
 - 7 Rd: 3 CH, *3 DC together, 13 DC*. Repeat **. Close with 1 ST in the first DC.
 - 8 Rd: 3 CH, *3 DC together, 15 DC*. Repeat **. Chiudere con 1 MBSS Nella prima DC.
 - *Skip the stich at center of the 3 DC together.

Working in rows.

- 1 Rw: 1 CH, 17 SC. Turn out.
- 2 Rw: 1 CH, skip 1 stitch, 16 SC.
- 3 Rw: 1 CH, skip 1 stitch, 15 SC.
- 4 Rw: 1 CH, skip 1 stitch, 14 SC.
- 5 Rw: 1 CH, skip 1 stitch, 13 SC.
- 6 Rw: 1 CH, skip 1 stitch, 12 SC.
- 7 Rw: 1 CH, skip 1 stitch, 11 SC.
- 8 Rw: 1 CH, skip 1 stitch, 10 SC.
- 9 Rw: 1 CH, skip 1 stitch, 9 SC.
- 10 Rw: 1 CH, skip 1 stitch, 8 SC.
- 11 Rw: 1 CH, skip 1 stitch, 7 SC.
- 12 Rw: 1 CH, skip 1 stitch, 6 SC.
- 13 Rw: 1 CH, skip 1 stitch, 5 SC.
- 14 Rw: 1 CH, skip 1 stitch, 4 SC.
- 15 Rw: 1 CH, skip 1 stitch, 3 SC.
- 16 Rw: 1 CH, skip 1 stitch, 2 SC.
- 17 Rw: 1 CH, skip 1 stitch, 1 SC.

Cut the thread*. Repeat **. Work 4 points.



Work the point of star in rows.



Skip the stich at center of the 3 DC together.



Work 4 points.

Instructions

TAIL

28 Rw: 1 CH, 30 SC.

Skip the stich at center of the 3 DC together. Working in rows. 1 Rw: 1 CH, 17 SC. Turn out. 2 Rw: 1 CH, 2 SC together, 16 SC (18 SC). 3 Rw: 1 CH, 2 SC together, 17 SC (19 SC). 4 Rw: 1 CH, 2 SC together, 18 SC (20 SC). 5 Rw: 1 CH, 20 SC. 6 Rw: 1 CH, 2 SC together, 19 SC (21 SC). 7 Rw: 1 CH, 2 SC together, 20 SC (22 SC). 8 Rw: 1 CH, 22 SC. 9 Rw: 1 CH, 21 SC, 2 SC together (23 SC). 10 Rw: 1 CH, 23 SC. 11 Rw: 1 CH, 23 SC. 12 Rw: 1 CH, 2 SC together, 22 SC (24 SC). 13 Rw: 1 CH, 2 SC together, 23 SC (25 SC). 14 Rw: 1 CH, 25 SC. 15 Rw: 1 CH, 2 SC together, 24 SC (26 SC). 16 Rw: 1 CH, 26 SC. 17 Rw: 1 CH, 26 SC. 18 Rw: 1 CH, 25 SC, 2 SC together (27 SC). 19 Rw: 1 CH, 27 SC. 20 Rw: 1 CH, 27 SC. 21 Rw: 1 CH, 2 SC together, 26 SC (28 SC). 22 Rw: 1 CH, 27 SC, 2 SC together (29 SC). 23 Rw: 1 CH, 29 SC. 24 Rw: 1 CH, 28 SC, 2 SC together (30 SC). 25 Rw: 1 CH, 30 SC. 26 Rw: 1 CH, 2 SC closed together, 28 SC (29 SC). 27 Rw: 1 CH, 2 SC together, 28 SC (30 SC).

```
29 Rw: 1 CH, 2 SC together, 29 SC (31 SC).
30 Rw: 1 CH, 2 SC closed together, 29 SC (30 SC).
31 Rw: 1 CH, 2 SC together, 29 SC (31 SC).
32 Rw: 1 CH, 31 SC.
33 Rw: 1 CH, 31 SC.
34 Rw: 1 CH, 2 SC closed together, 29 SC (30 SC).
35 Rw: 1 CH, 30 SC.
36 Rw: 1 CH, 2 SC closed together, 26 SC (27 SC).
37 Rw: 1 CH, 2 SC closed together, 24 SC (25 SC).
38 Rw: 1 CH, 24 SC, 2 SC closed together (25 SC).
39 Rw: 1 CH, 2 SC closed together, 21 SC, 2 SC closed together (23 SC).
40 Rw: 1 CH, 21 SC, 2 SC closed together (22 SC).
41 Rw: 1 CH, 2 SC closed together, 20 SC (21 SC).
42 Rw: 1 CH, 2 SC closed together, 17 SC, 2 SC closed together (19 SC).
43 Rw: 1 CH, 17 SC, 2 SC closed together (18 SC).
44 Rw: 1 CH, 16 SC, 2 SC closed together (17 SC).
45 Rw: 1 CH, 15 SC, 2 SC closed together (16 SC).
46 Rw: 1 CH, 2 SC closed together, 14 SC (15 SC).
47 Rw: 1 CH, 2 SC closed together, 13 SC (14 SC).
48 Rw: 1 CH, 2 SC closed together, 12 SC (13 SC).
49 Rw: 1 CH, 2 SC closed together, 11 SC (12 SC).
50 Rw: 1 CH, 2 SC closed together, 10 SC (11 SC).
51 Rw: 1 CH, 9 SC, 2 SC closed together (10 SC).
52 Rw: 1 CH, 8 SC, 2 SC closed together (9 SC).
53 Rw: 1 CH, 7 SC, 2 SC closed together (8 SC).
54 Rw: 1 CH, 6 SC, 2 SC closed together (7 SC).
55 Rw: 1 CH, 5 SC, 2 SC closed together (6 SC).
56 Rw: 1 CH, 4 SC, 2 SC closed together (5 SC).
57 Rw: 1 CH, 3 SC, 2 SC closed together (4 SC).
58 Rw: 1 CH, 2 SC, 2 SC closed together (3 SC).
```

Assembly




Working Tail in rows.






Work all around in SC. Do not cut off the thread.



Place the Comet Star on cardboard and draw the shape.





Draw and cut off 2 shapes.

Assembly




Cut out a long strip of cardboard (height as desired).



Fold and glue the cardboard strip along the edges of the shape..



Apply glue along the cardboard strip and place the second shape.



Cardboard base completed.



Work all around SC in back loop.



Work SC until covered the cardboard base.

Assembly




Work the last round in SC or Crab Stitch using golden yarn.



Apply the glue on the cardboard base.




Place the Comet Star on the cardboard base. Shape and glue the edges.



Back of Comet Star.





Enrich the Comet Star with the various characters from the Crochet Nativity ebook.

https://www.fiori-uncinetto.com/pattern/english/christmas/



